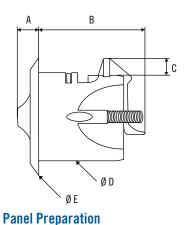
## MP Novibra Push-to-Close Latch · Medium · Plastic · Turn to Open



	Imperial		Metric
	Nominal	Decimal	
А	15/32	.472	12
В	1 3/4	1.752	44.5
С	13/32	.406	10
D	1 1/2	1.5	38
E	1 3/4	1.76	44.7

Imperial

Decimal

.118

.875

.875

1.313

1.219

1.516

Nominal

1/8

7/8

7/8

1 5/16

1 7/32

1 33/64

Α

В

C min.

D

Ε

min.

max

max

Metric

50

3

22.5

23

33

31

38.5



- Fast, easy installation
- · Weatherproof face
- Long bolt travel with an adjustable striker plate

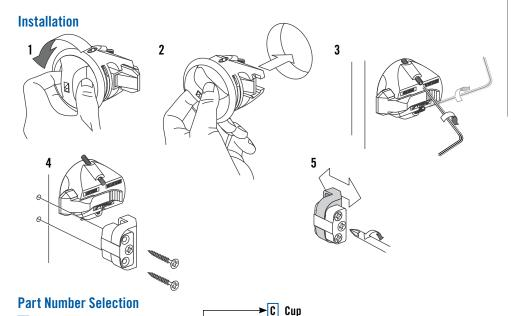
## **Panel Thickness Range:**

3 - 22mm (1/8" - 7/8")

The Novibra is designed for hatches, doors, drawers, cockpit lockers, and similar type applications. The Novibra helps eliminate noise in the hatch, doors or drawers caused by engine vibration.

## **Available Options:**

Colors: Choose from black, white, chrome, diamond brass, and satin, in any combination of Cup and Handle. Additional colors and custom colormatching available on request. Contact Southco for details.



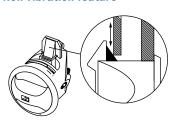




Type 1 (For drawers)

Type 2 (For doors)

## Non vibration feature





- ► H Handle B Body ◀ Chrome Black
  - 2 Satin 3 Brown

Chrome

2 Satin

Diamond Brass

**Diamond Brass** 

Black

7 White

- Black
- White



T Type ←

2 For Doors

7 White

For Drawers

